





TekDek[™]: Delivering Lumens, **Reducing Glare**

In the same way that Solid State Lighting has revolutionized the entire lighting industry, TekDek[™] LED Luminaires have revolutionized parking garage lighting. Kenall led the competition by designing TekDek[™], a best-inclass parking luminaire that recognizes and remediates hazardous glare, keeping drivers and pedestrians safe and secure. TekDek creates the brighter, more secure parking environments that patrons seek and parking professionals demand. The TekDek series offers a range of outputs, which enables parking professionals to balance footcandle requirements, glare control and excellent value.

Challenging parking applications... Demand Kenall.

Front cover: Photo features TekDek™ luminaires with TekLink[™] in application at Virginia Commonwealth University, Richmond, VA.

Table of Contents

Your Parking Lighting Must Evolve – Here's Why	3
TekDek Enhances Student Safety, Security at VCU	4-5
Functional, Thoughtful Design and a Range of Outputs	6-7
Flexible Mounting Types	8
Installation and Maintenance	9
Lighting Tailored to the Needs of the Space	10-11
Versatile Distribution Options	12
Type II Distribution for Drive Lane Retrofits	13
TekLink™ Lighting Controls Fit for Any Budget	14-19
Completing the Series: SenScape™, TopDek™ and Post Top	o™ 20
Complementary Parking Products	21
TekDek Performance Listings	22
Warranties and Lighting Facts	23



TekDek: A Story of Firsts

- FIRST with glare control in parking garage applications
- FIRST parking garage product to achieve 100 lm/w
- FIRST parking garage product to achieve 120 lm/w
- FIRST parking garage product to achieve 150 lm/w
- NOW, FIRST with a Peace of Mind Guarantee[®] on TekDek luminaires with embedded sensor



When you see this logo treatment, it conveys Kenall's position as a market leader in the design and manufacture of LFD lighting and controls for challenging applications. design and manufacture of LED lighting and controls for challenging applications.

Your Parking Lighting Must Evolve – Here's Why


The advent of energy efficient, solid state lighting is driving new mandates and standards pertaining to lighting and controls across the parking industry. Now, thanks to incentives and rebates from participating utilities, there has never been a better time to upgrade to LED.

Standards in the Lighting Industry

- 2013 Title 24, Part 6 Building Energy Efficiency Standards (California)
- ASHRAE 90.1 Energy Standards
- IES RP 20: Lighting for Parking Facilities
- Green Parking Council: Green Garage Certification




Title 24, Part 6 Building Energy Efficiency Standards (California)



IES RP 20: Lighting for Parking Facilities





ASHRAE 90.1 Energy Standards



Project: Virginia Commonwealth University (VCU) Location: Richmond, VA Project Manager: Keith Van Inwegen, VCU Design & Construction Agent: Lighting Virginia Park

TekDekTM Enhances Student Safety, Lighting Uniformity and Energy Savings at Virginia Commonwealth University

ANA

0

6 Parking Luminaires

TekDek[™]– Functional, Thoughtful Design

Kenall engineers and designers have developed an innovative, patented design that delivers superior glare control and a variety of lumen packages for today's parking structure. A specially-designed textured lens, working in conjunction with secondary optics, reduces disabling and discomfort glare, while also providing uplight and enhancing vertical illumination. When paired with Kenall's TekLink[™] lighting control system, TekDek delivers the right amount of light exactly when and where it's needed.



Glare Reduction

Kenall's innovative textured lens provides unprecedented glare reduction—greatly enhancing both vehicle and patron safety while preserving the optical distribution pattern.

Die-cast Housing

TekDek's marine-grade, die-cast aluminum housing provides maximum strength and durability. To maximize LED life, the housing design also includes a thermal air gap between the fixture's temperaturesensitive drivers and its heat emitting components.

• Vertical Footcandles

Kenall's parking garage luminaires provide double often triple—the vertical footcandles of typical LED parking garage lighting.

• Uplight Feature

TekDek provides a highly desirable uplighting component to eliminate the problematic "cave effect" commonly found in traditional parking decks.

Embedded Microwave Sensor

Unaffected by line of sight issues, the internal, embedded sensor provides a consistent coverage pattern. The system antenna is concealed within the housing making it impervious to vandalism. Adjustable sensitivity settings are also available via remote control.

Sealed Optics

The lens is sealed, gasketed and IP65 rated.

• Traditional Design Aesthetic

The TekDek luminaire delivers an aesthetically soothing feel with a classic architectural look.

Design Patent No.D639.9965 US D707387 S1 US 8905589 B2 The optical patent is pending: US 20120176792 A1 tion Res Progress



PEACE OF MIND Guarantee®

POWER SYSTEMS

AR

Polycarbonate lens wi DTS mount only

The **TekDek**[™] Series: Lumens Tailored to Fit Your Needs

The TekDek[™] Series offers four standard outputs and two base models, which allows specifiers to tailor light levels to the specific lumen/efficiency requirements and budget parameters of a project.

TekDek[™] Light Output

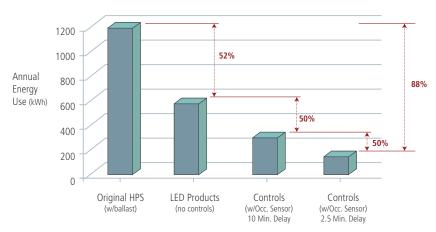
TD17

Lamp Power (W)	Initial Delivered Lumens (lm)	Efficacy (lm/W)	Input Power (W)	Estimated L70 Lifetime (hrs)
30	4,006 - 5,350	118-157	34	200,000
47	5,557 - 8,269	103-153	54	175,000
72	7,618 - 11,346	98-147	77	150,000
94	9,721 - 14,681	93-140	106	125,000

TD17B

Lamp Power (W)	Initial Delivered Lumens (lm)	Efficacy (lm/W)	Input Power (W)	Estimated L70 Lifetime (hrs)
33	3,953-5,036	101-129	39	100,000
52	4,394 - 6,261	74-106	59	90,000

A Range of Outputs for Safety, Security & Savings



Annual Energy Usage Based on Various Lighting and Control Scenarios

Source: USDOE Gateway Demonstration Project- LED Conservation with Occupancy Sensor Controls at the U.S. Department of Labor HQ Garage, Washington, DC



TekDek[™] Flexible Mounting Types

Because no two installations are exactly alike, TekDek luminaires are available with a range of mounting options and accessories.



Direct-to-Surface Mount (DTS)*

Secures the fixture directly to the ceiling via a simple and secure four-hole mounting plate.

*Required for Peace of Mind Guarantee®



Quick Mount (QM)

Includes an integrated hanger bracket to hold the fixture, facilitating ease of installation and maintenance. The quick mount uses a simple twist-and-click motion to set the fixture into place.



Pendant Mount (PM)

For use whenever an aesthetically pleasing, suspended configuration is desired. Pendant by others.



Trunnion Mount (TK)

A common mounting option for use when a suspended configuration with additional support is desired.



Bird Guard (BG)

and trunnion mounts,

the bird quard protects the

fixture from birds nesting in exposed areas.

Available for both the pendant

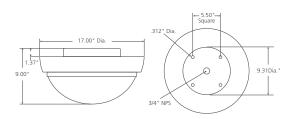


Bird Guard (BG) Available for both the quick and direct-to-surface mounts, the bird guard protects the fixture from birds nesting in exposed areas.

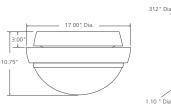


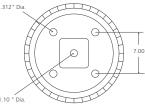
Debris Shield (DS) An optional debris shield protects against debris accumulation.

TekDek[™] Dimensional Drawings



<u>TD17 Standard Construction</u> Product built as above under all configurations, except as noted for options using A1 Construction (see figure to the right).





<u>A1 Construction</u> Product built as A1 when ordered with TekLink™, TL1000 (w/o sensor), TL2000 (w/o sensor), LEL, GTD and 480V options.



TekDek[™] Installation and Maintenance: As Easy As 1-2-3^{*}



1. Remove three (3) screws on housing to open.

*A1 Construction



 Hinge pin allows luminaire to swing down and away from housing, or remove it to separate the luminaire from the housing.



 To close the fixture, simply push up firmly while re-fastening the three housing screws.

TekDek[™] Ordering Information

Sample Ordering Information (EX: TD17-PM-5N-TP-DB-47L-40K8-DCC-DV)

ORDERING INFORMATION (LX. TDT7-FM-SN-TF-DB-47L-40K8-DCC-DV)

Model	Mounting	Dist. Type Le		Lamp Power	,	Driver Type	Voltage	Options		Accessories	TekLink	Control	s Kit
						DCC						<	>
Model TD17 TD17B Mounting DTS* PM TK QM^	17" TekDek 17" TekDek Base Direct-to-Surface Pendant Mount Trunnion Kit Quick Mount Syste	Finis DB FG GW LG MB MW SL SL	Dark Bronze Forest Green Reflectance V Light Gray Matte Black Matte White Silver	Vhite r (Consult facton	Driver DCC Voltag DV 347† 480• v) Option	0-10V Dim e 120-277 V 347 Volts (480 Volts (Current		TL50 Contro (Click here f TL100 Contr (Click here f TL1000 Wire (Click here f ↓ TL2000 Wire	or specificatio rol System or specificatio ed Control Sys or specificatio	<u>ns</u>) tem <u>ns</u>) ystem	
Distributi 2" 2HSS 5N 5S		Lam TD17 shield 30L ound 47L	Power		GTD*• GTD*• BG FS PH	Emergency (0°F minim Generator		letails)	Please co Contro < >	onsult Kenall Ap		en ordering	Controls
	extured Polycarbonate extured Acrylic	33L 52L	B 33W LED 52W LED		Access DS	ories Debris Shie	ld		 Not Not Not Not 	uired for Peace available with available with available in cor available with	TD17B Model 94L Lamp Type njunction with 30L Lamp Type	e TL1000 or T e or TL50 Tek	
		30K8 35K8 40K8 40K7 50K7 57K7	3000K/80CR 3500K/80CR 4000K/80CR 4000K/70CR 5000K/70CR	l min I min I min I min					§ S1 0 • A1 0 • A2 0 † A1 0	with A1 or A2 C Construction (Se Construction (Se Construction (se onstruction whe trol System	ee page 3) ee page 3) ee page 3)	15,	00



Polycarbonate lens offered with DTS mount only **Peace of Mind Guarantee**—When installed according to manufacturer's instructions, Kenall will repair or replace any fixture rendered inoperable due to physical abuse for the life of the product installation.





10 Parking Luminaires

TekDek[™] Lighting Tailored to Your Needs


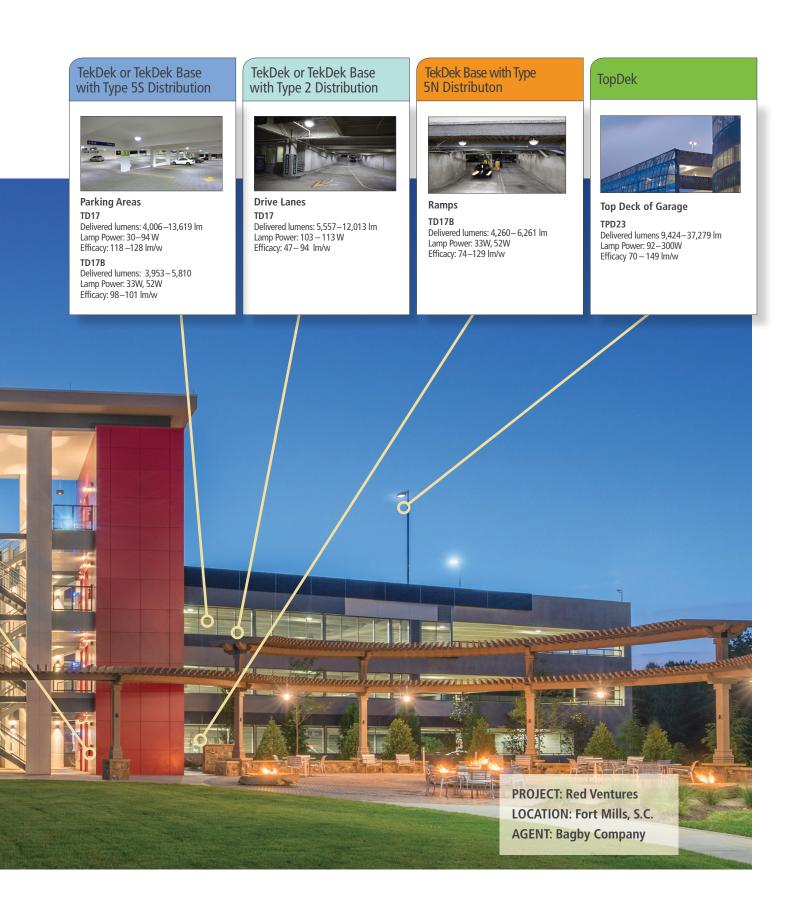


Photo for illustrative purposes only, actual products may vary.







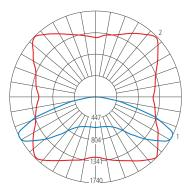


Parking Luminaires 12

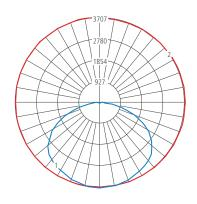
TekDek[™]: Versatile Distribution Options

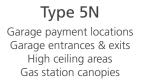
Traditionally, LED lighting in parking garages provided no uplight, creating "cave effect" illumination—distributing light directly beneath the fixture while ignoring peripheral areas—creating dark corners and dim ceilings. Kenall's TekDek LED offers a range of illumination patterns, including two IES Type 5 distributions to address a majority of applications, as well as a Type 2 distribution for mounting over drive lanes, and two unique house-side shield options.

- **Type 5S** Commonly used over parking bays where evenly distributed light is required, Type 5S produces a square distribution, delivering intensity at all angles and providing impressive uniformity.
- **Type 5N** Type 5N produces a narrow, round distribution, delivering light intensity at all angles, providing impresive uniformity.



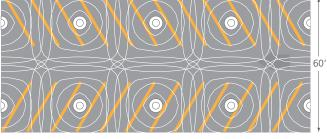
Type 5S Open garage areas Porticos Transportation platforms





120'

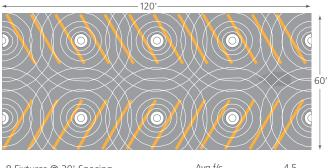
TD17 Type 5S Optic Mounted Over Parking Bays



8 Fixtures @ 30' Spacing 10' Ceilings Fixtures mounted 8'.3" from floor

Avg f/c	4.1
Min f/c	2.2
Uniformity	2:1
Reflectances (p)	20/20/10
TLLF	0.8

TD17 Type 5N Optic Mounted Over Parking Bays



8 Fixtures @ 30' Spacing 10' Ceilings Fixtures mounted 8'.3" from floor

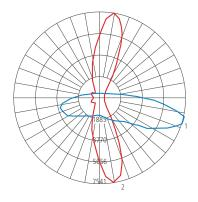
Avg f/c	4.5
Min f/c	1.7
Uniformity	3:1
Reflectances (p)	20/20/10
TLLF	0.8



Type II Distribution: Energy Savings for Drive Lane Installs

When drive lane mounting is an option, you can reduce your luminaire count by up to 38% using TekDek's Type 2 distribution. Reduce glare, put light where it's needed and still reduce input wattage, resulting in a potential energy savings of up to 71% (over HID options).

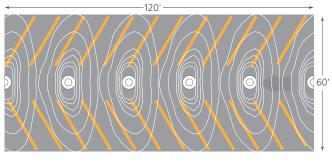
Type 2 TekDek's Type 2 optic is ideal for use in drive lane installations resulting in substantially reduced installation cost and significant energy savings.





Garage drive lanes Covered pedestrian walkways Pedestrian paths in garage

TD17 Type II Optic Mounted Over Drive Lanes



5 Fixtures @ 24' Spacing

Avg f/c	3.4
Min f/c	1.3
Uniformity	7:1
Reflectances (p)	20/20/10
TLLF	0.8







ST. LT.

TekDek[™] A Full Range of Lighting

3

3

ODIGY

PRODIGY II145

PROL.

PRODIGY II145

-3

TekDek luminaires are commonly used in parking applications, but thanks to a range of lumen packages, a tightly-sealed housing, and a Peace of Mind Guarantee[®] (when specified with the polycarbonate lens and DTS mounting) they are a perfect fit for a variety of applications:

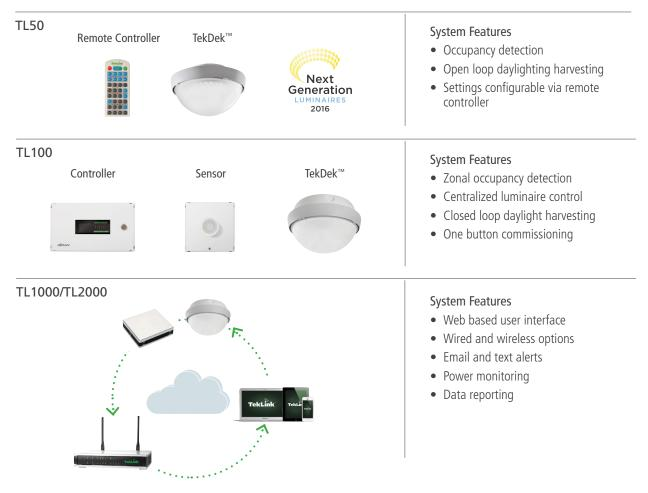
- High/Low Bay
- Canopy
- Transit
- Cold storage

16 Parking Luminaires

TekLink[™] A Full Range of Lighting Control Systems

Kenall's TekLink[™] series is a portfolio of control systems with a range of options ideal for parking garages, parking lots, manufacturing facilities, warehouses, stairwells and multi-purpose rooms. With five systems — two that are cloud based — and a variety of available options, Kenall has a lighting control system for your unique application.

Integrated Solutions for Any Budget



Kenall TekLink Control System Overview

, ,			TekLink	Cloud
Features	TL50	TL100	TL1000	TL2000
Sensor Technology	Microwave/Infrared	Infrared/Ultrasonic	Infrared/Microwave	Infrared/Microwave
Wireless Communication				\checkmark
Adjustable Occupancy Time-Out				
Daylight Feedback				\checkmark
Adjustable Dim-Level				
Zonal Control				\checkmark
One Touch Light Level Commissioning*				\checkmark
L70 Detection*				
Scheduling			\checkmark	\checkmark
Reporting			\checkmark	

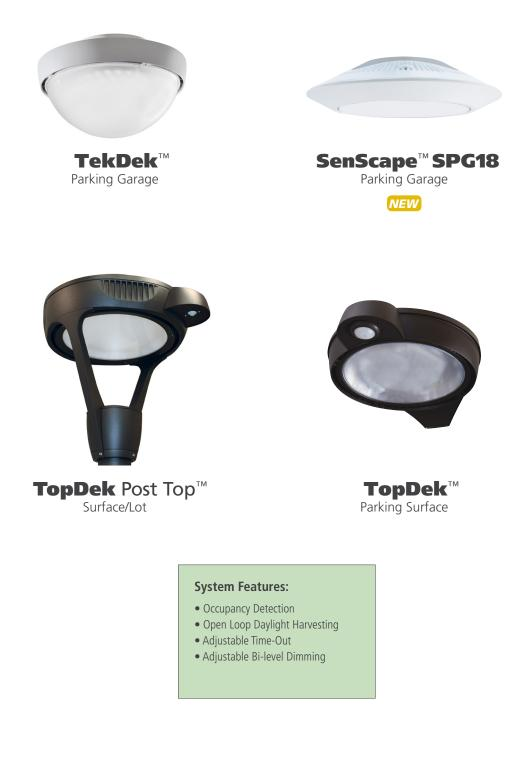
*Patent No: US 20120153840





TekLink[™] TL50: Individually controlled LED luminaires with embedded sensor

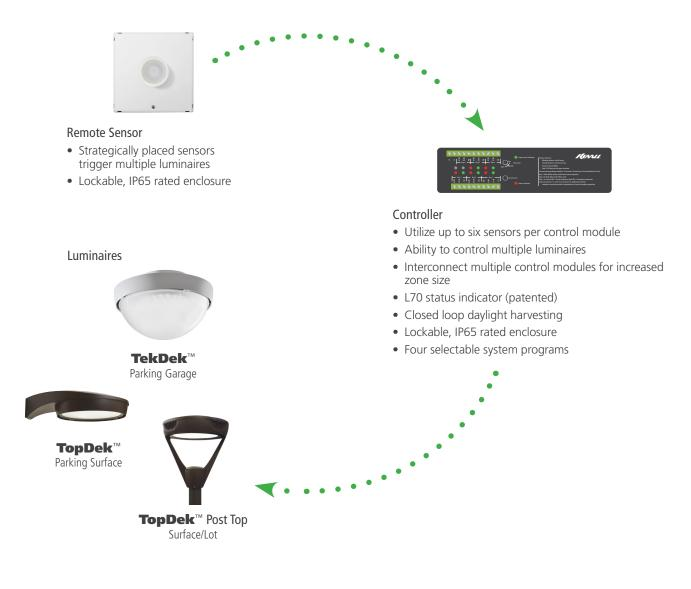
TekLink[™] TL50 is a lighting control system integrated into a single luminaire. The control system coordinates the individual luminaires light output based on daylight contribution and/or occupancy detection. TL50 offers the ability to meet ASHRAE 90.1-2010 requirements with select sensors, and is compatible with Kenall's full parking series.





TekLink[™] TL100: Zonal, wired lighting system with centralized luminaire control

TekLink[™] TL100 coordinates luminaire light output based on daylight contribution and occupancy detection. The control system offers a choice of four different programs, each with a unique way of handling the system's occupancy detection and response to daylight.



System Features:

- Zonal occupancy detection
- L70 status indicator (patented)
- Sweep-off and over-ride ON
- 'Safe on' failure mode
- One-button commissioning
- Closed loop daylight harvesting

System Programs:

- On Off daylighting (exterior)
- On Dim daylighting (interior)
- Occupancy only (stairwell)
- Inverse daylighting (vehicle entryways)

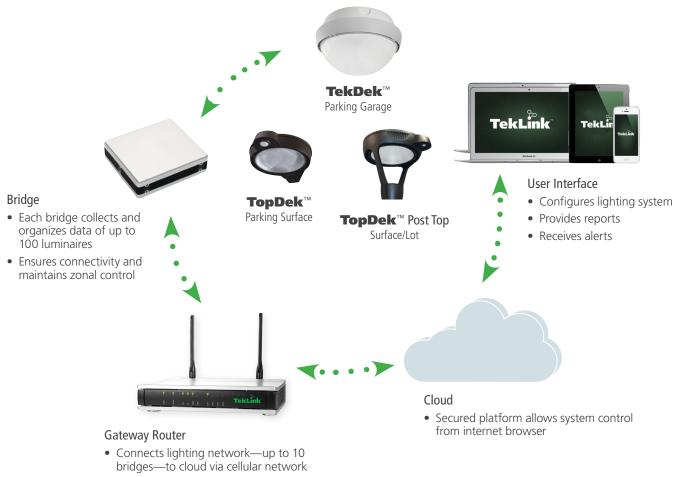


TekLink[™] TL1000 and TL2000: Wired and wireless, cloud-based lighting control systems

Sophisticated, yet easy to use, TekLink TL1000 and TL2000 are adaptive lighting control systems that feature robust scheduling and reporting capabilities.

Luminaire With Integral Controller

- Controls luminaire light output via wired or wireless (900 MHz) networks
- Continuous sensing, processing and measuring of data
- Embedded sensor design



• No IT infrastructure required

System Features

- Cloud-based, wired or wireless system
- User friendly, graphical interface
- Flexible system configuration; user defined access levels
- 900 MHz to penetrate concrete and rebar
- Robust scheduling capabilities
- Real-time monitoring, measurement and recording
- Automated system alerts
- Ease of commissioning





Parking Luminaires 20 Completing the Parking Series

Kenall offers a comprehensive series of luminaires to address a variety of needs in your project, including our NEW SenScape SPG18, which, like the TekDek, can be used in a broad range of applications.







SenScape[™] (SPG18 Series)

NEW

- Delivered lumens 4,000-10,500 lm •
- Lumens per watt: 100-120 lm/W .
- . Marine-grade die cast aluminum housing
- Textured tertiary lens for glare reduction; . eliminates the 'cave-effect'
- Desirable uplight; up to 10% .
- IP65 Rated Construction .
- Embedded microwave sensor offers an . industry exclusive Peace of Mind Guarantee®
- Optical patterns designed specifically for . covered parking applications
- Compatible with TekLink[™] lighting control . systems

Nominal Size: 18" Diameter Installation Types: Surface, Pendant, Trunnion, Quick Mount



EACE OF MINC

TopDek[™] (TPD23 Series)

- Delivered lumens 9,424 30,443 lm
- Input watts: 92-300 W •
- Lumens per watt: 70-109 lm/W •
- Type II, III, IV, V-Narrow Round, and V-Wide Square distributions
- Die-cast, marine-grade aluminum housing
- Textured acrylic or polycarbonate flat lens for • superior glare reduction
- Sealed optics with IESNA full cutoff distribution
- Internal house-side shield reduces wind loading
- Compatible with TekLink[™] lighting control • systems

Nominal Size: 23" Diameter Installation Types: Pole mounted (pole by others)



TopDek[™] Post Top (TPDPT Series)

- Delivered lumens 6,693 34,361 lm
- Input watts: 100-408 W •
- Lumens per watt: 48-114 lm/W
- Type II, III, IV, V-Narrow Round, and V-Wide . Square distributions
- Die-cast, marine-grade aluminum housing •
- Textured acrylic or polycarbonate flat lens for • superior glare reduction
- Sealed optics with IESNA full cutoff distribution
- Internal house-side shield reduces wind • loading
- Compatible with TekLink[™] lighting control systems

Nominal Size: 26" Diameter Installation Types: Pole mounted (pole by others)



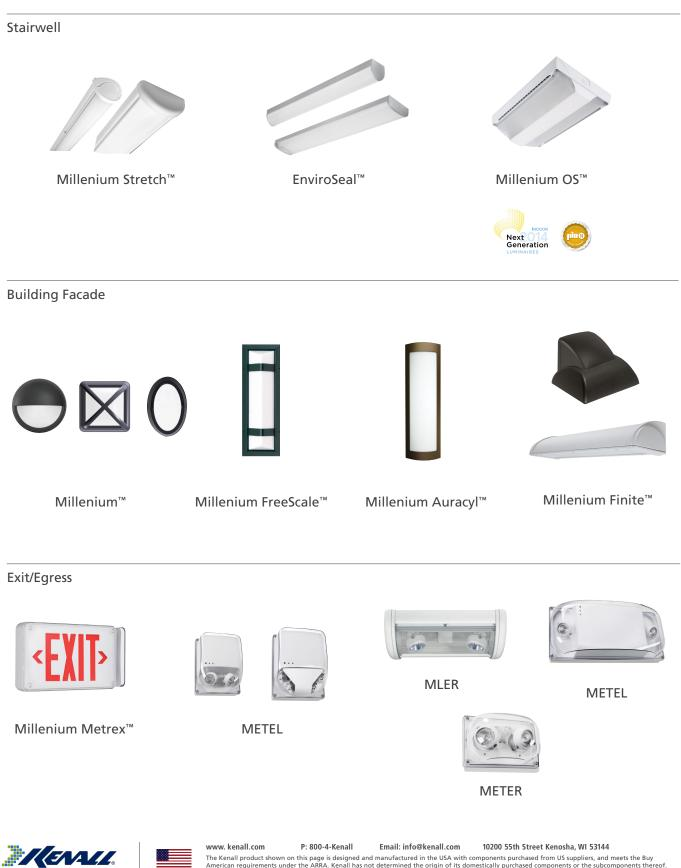






Complementary Parking Products

Kenall offers a comprehensive series of luminaires to address a variety of needs throughout your parking structure.



IP

Example:

TekDek[™] Performance Listings

EXPLANATION OF "INGRESS PROTECTION" IP NUMBERS

for Degrees of Protection for Sealed Luminaires

DEGREES OF PROTECTION INDICATED BY THE FIRST CHARACTERISTIC NUMERAL

Numeral	Short Description	Brief details of objects which will be "excluded" from the enclosure
0	Non-protected	No special protection
1	Protected against solid objects greater than 50 mm	A large surface of the body, such as a hand (but no protection against deliberate access). Solid objects exceeding 50 mm in diameter.
2	Protected against solid objects greater than 12 mm	Fingers or similar objects not exceeding 80 mm in Solid objects exceeding 12 mm in diameter.
3	Protected against solid objects greater than 2.5 mm	Tools, wires, etc., of diameter or thickness greater than Solid objects exceeding 2.5 mm in diameter.
4	Protected against solid objects greater than 1.0 mm	Wires or strips of thickness greater than 1.0 mm. Solid objects exceeding 1.0 mm in diameter.
5	Dust-protected	Ingress of dust is not totally prevented but dust does not enter in sufficient quantity to interfere with satisfactory operation of the equipment.
6	Dust-tight	No ingress of dust

IP65

DEGREES OF PROTECTION INDICATED BY THE SECOND CHARACTERISTIC NUMERAL

Numeral	Short Description	Brief details of objects which will be "excluded" from the enclosure
0	Non-protected	No special protection
1	Protected against dripping water	Dripping water (vertically falling drops) shall have no harmful effect.
2	Protected against dripping water when tilted up to 15°	Vertically dripping water shall have no harmful effect when tilted up to 15° when the enclosure is tilted at any angle up to 15° from its normal position.
3	Protected against spraying water	Water falling as a spray at an angle up to 60° from the vertical shall have no harmful effect.
4	Protected against splashing water	Water splashed against the enclosure from any direction shall have no harmful effect.
► ⁵	Protected against water jets	Water projected by a nozzle against the enclosure from any direction shall have no harmful effects.
6	Protected against heavy seas	Water from heavy seas or water projected in powerful jets shall not enter the enclosure in harmful quantities.
7	Protected against the effects of immersion	Ingress of water in a harmful quantity shall not be possible when the enclosure is immersed in water under defined conditions of pressure and time.
8	Protected against submersion	The equipment is suitable for continuous submersion in water under conditions which shall be specified by the manufacturer.

NOTE – Normally, this will mean that the equipment is hermetically sealed. However with certain types of equipment it can mean that water can enter but only in such a manner that it produces no harmful effects.

NOTE: The author thanks the Internal Electrotechnical Commission (IEC) for permission to reproduce definitions for IP65 from its International Standard IEC 60598. All such extracts are copyright of IEC, Geneva, Switzerland. All rights reserved. Further information on the IEC is available from www.iec.ch. IEC has no responsibility for the placement and context in which the extracts and contents are reproduced by the author; nor is IEC in any way responsible for the other content or accuracy therein.



Commission Electrotechnique Internationale International Electrotechnical Commission Международная электротехническая комиссия



State-of-the-art, certified testing facility

Kenall is equipped with a state-of-the-art certified safety laboratory, providing comprehensive in-house testing capabilities:



Thermal Testing

Ingress ProtectionTesting

Kenall Warranty Information





Kenall is pleased to be able to offer our exclusive Peace of Mind Guarantee[®] on select luminares. Kenall's Peace of Mind Guarantee is available when a textured polycarbonate lens (TP) is selected and ordered, and when installed according to instructions.

Kenall promises to stand behind our parking luminaires. Our commitment to excellence enables us to offer a 10-year limited product warranty on select parking products.

For detailed, product-specific warranty information, please visit our website at www.kenall.com.

LED Lighting Facts — Department of Energy LED Quality Advocate Program For LED Luminaires

As a member of the Department of Energy's LED Quality Advocates, Kenall Manufacturing has pledged to include the Lighting Facts label in conjunction with our LED luminaires. The label reports product performance results in five areas from actual test data* in accordance with industry standards measuring photometric performance of LEDs:

- Luminaire light output
- Efficacy (lumens per watt)
- Measured power (watts)
- Correlated Color Temperature (CCT)
- Color Rendering Index (CRI)
- * Luminaire measurements have been standardized with the issuance of the IESNA Standard LM-79-2008 test procedure.



Kenall Manufacturing is a registered Lighting Facts Product Partner. For more information about this program or for copies of our Lighting Fact Labels please contact Kenall at info@kenall.com, or visit us on the web at www.kenall.com









10200 55th Street Kenosha, WI 53144 Tel: 262-891-9700 www.kenall.com ©2017 Kenall Mfg.Co. All rights reserved. L10075-060617