MILLENIUM FINITE™

FNL6 SERIES – INDIVIDUAL MOUNT

PRODUCT FEATURES:

- » Surface mount wall; 1', 2', 3', 4', & 6' lengths
- » Extruded aluminum housing with die-cast end caps
- » Peace of Mind Guarantee® against breakage



PROJECT INFORMATION
Job Name
Fixture Type
Catalog Number
Approved by

SPECIFICATIONS

HOUSING: Marine grade aluminum. Extruded body with die-cast end caps. Post assembly TGIC polyester powder coat finished — 5-step pre-treatment.

REFLECTOR: Full reflector/wire cover - 92% reflectivity.

LENS: UV-stabilized high impact pearlescent polycarbonate. Symmetric optic includes diffuse, impact-resistant acrylic lens. Smooth exterior. Nominal thickness 0.125". Sealed with closed cell gaskets.

ELECTRICAL: Available 3000K, 3500K, 4000K and 5000K color temperatures, 82 CRI. 120-277VAC, 50/60Hz electrical input with serviceable high power factor electronic, constant-current driver (<20% THD, >0.95 PF). Standard 0-10V dimming with 1-100% range and dim-to-dark capabilities on 2'-6' models; 0-10V dimming with 10-100% range (non dim-to-dark) on 1' models; 330 μA max. source current. Optional embedded microwave motion sensor (MS) has factory default settings of 20 minute time out, dims down to 30%. Consult factory for fluorescent options.

SENSOR & CONTROLS: Optional sensor available with compatible third party controls. To see the full list of compatible controls, click here.

INSTALLATION: 16-gauge stainless steel quick mount plate bolts to wall (fasteners by other), fixture attaches to mounting plate with quick mounting hook-and-lock mechanism and locked into place with captive Torx® T-20 center pin (or optional Phillips head) screws, which are concealed but accessible from bottom.

PHOTOMETRICS: Photometry tested to the IESNA LM-79-08 standard by an ILAC/ISO17025 accredited laboratory. For additional photometric information, go to www.kenall.com.

WARRANTY: Limited five (5) year LED warranty. Peace of Mind Guarantee against breakage.

LISTINGS: Luminaire is certified to UL Standards by Intertek Testing Laboratory for Wet Location. ETL certified IP64 per IEC 60598. IESNA-designated full cut-off. Suitable for installation into -40°C to 40°C ambient environments, unless otherwise noted. Luminaire tested to an IK10 impact protection rating per IEC 60068-2-75:1997-08.







for current product details. ©2025 Kenall Mfg.Co



ORDERING INFORMATION (Ex: FNL6-48-DB-SYM-1-45L40K-DCC-DV)

Model Length	Finish	Lens	Lamp Type	e	Driver	Voltage	Options
FNL6		_			DCC		
Length 12 1' 24 2' 36 3' 48 4' 72 6'	Lamp Type 1' Length 1-12L30K 12 V 1-12L35K 12 V 1-12L40K 12 V 1-12L50K 12 V	Vatt 3500K LED Vatt 4000K LED	Voltage 120 12		ant Current Driver	Optic LEL • BPC FS PH MS	LED Emergency Battery Backup (3' or 4' LED only) Button Photocell (120 or 277V only) Single Fuse & Holder Phillips Head Fasteners Motion Sensor (4' LED Only)
Finish DB Dark Bronze MB Matte Black MW Matte White CC Custom Color (Consult Factor) Lens PP Pearlescent Polycarbonate SYM Symmetric, Diffused DR Acrylic	2' Lengths (Cr 1-25L30K 25 V 1-25L35K 25 V 1-25L50K 25 V) 1-25L50K 25 V 3' Lengths (Cr 1-33L30K 33 V 1-33L40K 33 V 1-33L40K 33 V 1-45L30K 45 V 1-45L30K 45 V 1-45L30K 45 V 1-67L30K 67 V 1-67L30K 67 V 1-67L30K 67 V	Vatt 3000K LED Vatt 3500K LED Vatt 4000K LED Vatt 5000K LED Vatt 5000K LED Vatt 3000K LED Vatt 3500K LED Vatt 4000K LED Vatt 4000K LED Vatt 3000K LED Vatt 3500K LED Vatt 4000K LED Vatt 4000K LED Vatt 5000K LED Vatt 4000K LED Vatt 3500K LED Vatt 4000K LED Vatt 3500K LED Vatt 4000K LED		20-277 Volts		• Not opti	e: EL option adds 12" to fixture length, LEL on adds 13.66" to 3', 13.78" to 4' lengths. with BPC

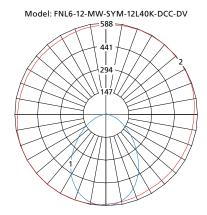


MILLENIUM FINITE™ **FNL6 SERIES – Technical Data**

PERFORMANCE		Initial Delivered Lumens					
Length	Lamp Type	@ 25°C (lm)	Efficacy (lm/W)	Input Power (W)	Drive Current (mA)	Estd. L70 LED Life (Hrs)	
12	12L30K	1,154	82		94	80,000	
	12L35K	1,189	85	14			
	12L40K	1,230	88	14			
	12L50K	1,279	91				
	25L30K	2,326	86		94	80,000	
24	25L35K	2,398	89				
24	25L40K	2,480	92	27			
	25L50K	2,579	96				
36	33L30K	3,100	86	36	94	80,000	
	33L35K	3,196	89				
	33L40K	3,305	92				
	33L50K	3,437	95				
48	45L30K	4,138	84		94	80,000	
	45L35K	4,266	87	49			
	45L40K	4,412	90	49			
	45L50K	4,588	94				
	67L30K	6,200	86	72	94	80,000	
72	67L35K	6,392	89				
	67L40K	6,610	92	, 2	J4		
	67L50K	6,874	95				

Displayed information above is for PP Lens type only. Info subject to change. Visit www.kenall.com for IES files and additional information.

MILLENIUM FINITE™ **FNL6 SERIES – Technical Data**

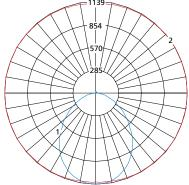


Maximum Candela = 588 Located At Horizontal Angle = 240, Vertical Angle = 2.5

- 1 Vertical Plane Through Horizontal Angles (240-60) (Through Max. Cd.)
 2 Horizontal Cone Through Vertical Angle (2.5) (Through Max. Cd.)



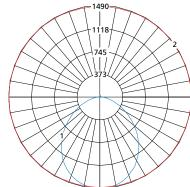
Model: FNL6-24-MW-SYM-25L40K-DCC-DV



 $Maximum\ Candela = 1139\ Located\ At\ Horizontal\ Angle = 30,\ Vertical\ Angle = 2.5$

1 - Vertical Plane Through Horizontal Angles (30-210) (Through Max. Cd.) 2 - Horizontal Cone Through Vertical Angle (2.5) (Through Max. Cd.)

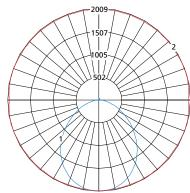
Model: FNL6-36-MW-SYM-33L40K-DCC-DV



 $Maximum\ Candela = 1490\ Located\ At\ Horizontal\ Angle = 0,\ Vertical\ Angle = 2.5$

- 1 Vertical Plane Through Horizontal Angles (0-180) (Through Max. Cd.)
 2 Horizontal Cone Through Vertical Angle (2.5) (Through Max. Cd.)

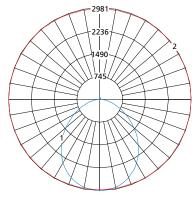
Model: FNL6-48-MW-SYM-45L40K-DCC-DV



 $\label{eq:maximum Candela} {\sf Maximum Candela} = {\sf 2009 \ Located \ At \ Horizontal \ Angle} = {\sf 15, \ Vertical \ Angle} = {\sf 2.5}$

- 1 Vertical Plane Through Horizontal Angles (15-195) (Through Max. Cd.)
 2 Horizontal Cone Through Vertical Angle (2.5) (Through Max. Cd.)

Model: FNL6-72-MW-SYM-67L40K-DCC-DV

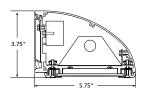


 $Maximum\ Candela = 2981\ Located\ At\ Horizontal\ Angle = 0, Vertical\ Angle = 2.5$

- 1 Vertical Plane Through Horizontal Angles (0-180) (Through Max. Cd.)
- 2 Horizontal Cone Through Vertical Angle (2.5) (Through Max. Cd.)

DIMENSIONAL DATA

CROSS SECTION/DETAILS



Nominal Fixture Legend						
LMP	Α	В	C			
1'	n/a	8.00	14.18			
2'	n/a	19.50	24.87			
3'	9.50	28.50	35.21			
4'	14.00	42.00	49.00			
6'	20.00	60.00	70.00			

